
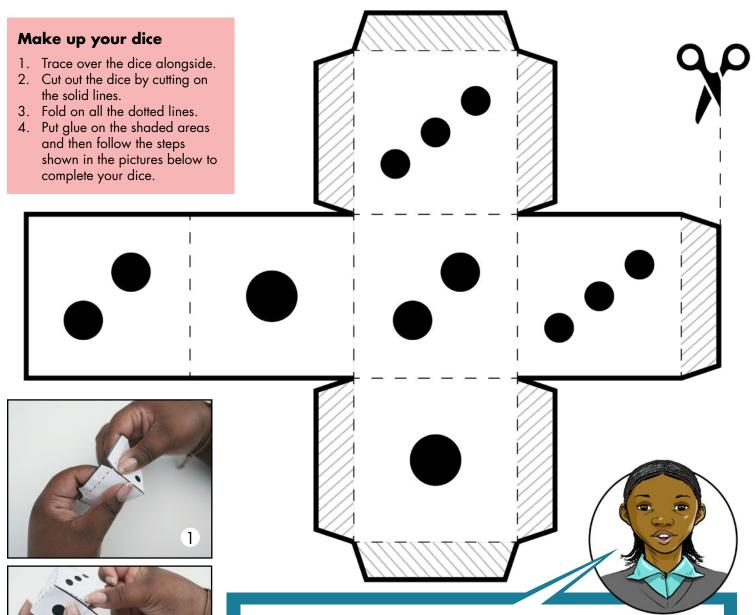




These weekly Family Activity Sheets are an initiative of Sabine Plattner African Charities (SPAC) in collaboration with Leadership for Conservation in Africa (LCA). SPAC contributes to the protection of nature through education and community-driven empowerment across Africa. SPAC supports the Namibian government through the EduConservation project, which is implemented in schools in Namibia. Children will be able to enjoy doing these activity sheets, with their families, at home. www.spacafrica.org/educonservation | educonservation@spacafrica.org








## What can we do?

Young animals, like children, need to have places where they can play. While they are playing, they learn about the bush and practise defending themselves and hunting. Leave young animals alone so that they can grow up and become adult animals.



2



## Board game (next page): A honey badger day ...

- 1. This game is suitable for 2 to 4 players.
- 2. Make a dice using the template and instructions on this page.
- 3. Find a small object for each player to use as a counter. Different coloured buttons or small stones would be suitable.
- 4. Place all the counters in the badgers den.
- 5. Players take turns to roll the dice. Follow the badger in a clockwise direction and move the number of spaces shown on the dice.
- 6. Follow the instructions as you move around the board. Don't forget to take the detour around the poacher's trap!
- 7. The goal is to get safely back to the badger's den.

## Have your say

Send us a picture of your activities on **WhatsApp**: +264 (0)81 257 8617 Some of them will be published on social networks. Follow us on **Facebook** and **Instagram: @EduConservation** 

